

ver:2.1

# D9mm 520nm Green DOE Laser Module with TTL control

## **Application**

Industrial Areas / Laser Sensing and Imaging/ Laser Detection Laser Scan / Medical / Biochemical

## **Propert**y

Wavelength Range = 520nm

#### Introduction



We created high stability and quality green laser diffuser modules that are successfully applied in military, industry, laser detection biomedical, medicine etc. LM 520nm laser module series are well recognized by its good quality, high MTTF, good stability and reliability, it also can be custom made as requirements. Extra TTL control feature allows developer to alter laser output power by modify PWM duty ratio.

## Specifications(T=25℃)

| Items                 | Symbols | LM9G520H30P2T                                     |
|-----------------------|---------|---|
| Mode                  |         | CW(Continuous Wave) / PWM(Pulse Width Modulation) |
| Wavelength            | λ       | 520nm   |
| Lens                  |         | glass   |
| Laser Pattern         | Р       | DOE (solid circle)                                |
| Span angle            | Ø       | 7°  |
| Pattern Diameter      |         | Diameter ~ 60mm @ 50cm                            |
| Diameter x Length     | ΦxL     | 9x25 mm   |
| Output Power          | Ро      | <20mW   |
| Power Stability       |         | <10%  |
| Divergence Angle      | mrad    | <3  |
| Operating Voltage(DC) | Vo      | 3V / 5V   |
| CW Operating Current  | lo      | 170mA (typ)                                       |
| Operating Temperature | То      | <b>-10</b> °C <b>~+40</b> °C                      |
| Storage Temperature   | Ts      | <b>-20°</b> C <b>~</b> +80°C                      |
| Housing Material      |         | Anodized Aluminum                                 |
| Mean time to failure  |         | >8000 hrs   |

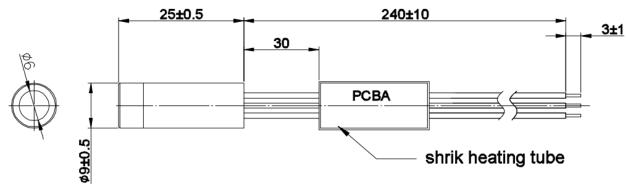


ATTENTION – Observe Precautions for Handling – Electrostatic Sensitive Device



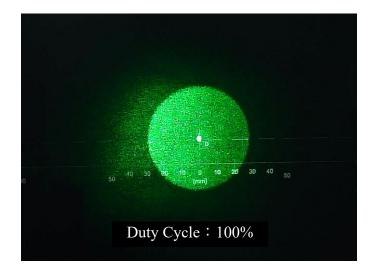
ver:2.1

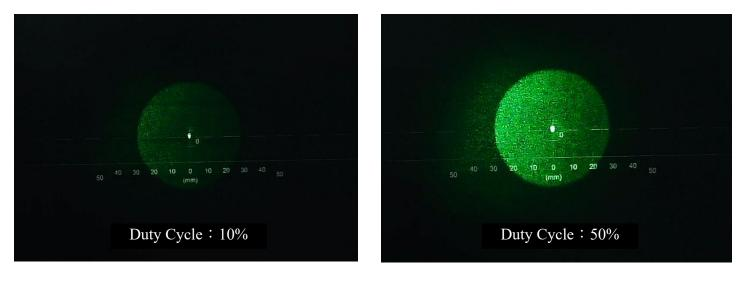
## **Outline Dimensions**



UL 1571 AWG 28# RED / BLACK / YELLO(TTL) WIRE

#### Laser Beam example





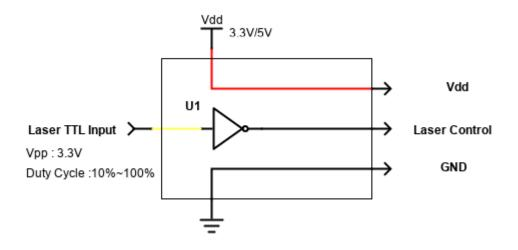
LM9G520H30P2T Beam Shape at 50cm





#### **TTL control diagram**

All TTL control laser modules will be prepared with 3 flying leads. In addition to red wire for power & black wire for ground, yellow wire allows users to provide programmed PWM signals to tune laser power output. Recommended duty ratio ranges from 10% to 100%.



#### **Power Stability**

The actual output power range 12mW to 20mW for sample. Typical power will be 16mW±0.8mW at the  $25^{\circ}$ C (room temperature). i.e. the power stability represents 5%.

## Spot size

The spot size defined as Gaussian beam. In optics, a Gaussian beam is a beam of electromagnetic radiation whose transverse electric field and intensity (irradiance) distributions are well approximated by Gaussian functions. Many lasers emit beams that approximate a Gaussian profile, in which case the laser is said to be operating on the fundamental transverse mode, or "TEM00 mode" of the laser's optical resonator. When refracted by a diffraction-limited lens, a Gaussian beam is transformed into another Gaussian beam (characterized by a different set of parameters), which explains why it is a convenient, widespread model in laser optics.

## Mean time to failure (MTTF)

Mean time to failure (MTTF) is the length of time a device or other product is expected to last in operation. MTTF is one of many ways to evaluate the reliability of pieces of hardware or other technology. It's important to note, however, that the mean time to failure metrics provided by companies regarding specific products or components may not have been collected by running one unit continuously until failure. Instead, MTTF data is often collected by running many units, even many thousands of units, for a specific number of hours.

## Laser Safety

The light emitted from these devices has been set in accordance with IEC60825. However, staring into the beam, whether directly or indirectly, must be avoided.





#### Class 1M

The maximum permissible exposure(MPE) cannot be exceeded, it includes High-power lasers within an enclosure that prevents exposure to the radiation and that cannot be opened without shutting down the laser. For example, a continuous laser at 600nm can emit up to 0.39mW, but for shorter wavelengths, the maximum emission is lower.

#### Class 2M

"Caution", visible laser light less than 1.0mW. Considered eye safe, normal exposure to this type of beam will not cause permanent damage to the retina.

#### **Class 3A**

"Danger", visible laser light between 1.0mW and 5.0mW. Considered eye safe with caution. Focusing of this light into the eye could cause some damage.

#### Class 3B

"Danger", infrared (IR), and high-power visible lasers considered dangerous to the retina if exposed. NB: it is important to note that while complying with the above classifications, unless otherwise stated. Our laser diode products are not certified and are designed solely for use in OEM products. The way in which device is used in the final product may alter its original design classification, and it is the responsibility of the OEM to ensure compliance with the relevant standards.

Specifications are subject to change without notice.



